

○ MUSIC  city COUNSELOR

THANK YOU FOR YOUR  
PURCHASE!



Hey y'all, Laura here! I so appreciate when you please take a moment to leave a review on my resources on my TpT Store. Thanks for your support! Enjoy the resource!

♥ *laura oathout*

LET'S CONNECT!



For helpful ideas, engaging resources, and freebies, please check out my website and membership!

○ ♥ **WEBSITE:** [www.musiccitycounselor.com](http://www.musiccitycounselor.com)

♥ **MEMBERSHIP:** [www.counselorcollab.com](http://www.counselorcollab.com)

# ASCA MINDSETS & BEHAVIORS:

## Category 1: Mindset Standards

- M1: Belief in development of whole self, including a healthy balance of mental, social-emotional, and physical well-being
- M2: Sense of acceptance, respect, support, and inclusion for self and others in the school environment

## Category 2: Behavior Standards

- B-SMS 1. Responsibility for self and actions
- B-SMS 2. Self-discipline and self-control
- B-SMS 6. Ability to identify and overcome barriers
- B-SS 2: Positive, respectful, and supportive relationship with students who are similar to and different from them
- B-SS 5: Ethical decision-making and social responsibility
- B-SS 6. Effective collaboration and cooperation skills
- B-SS 8. Advocacy skills for self and others and ability to assert self, when necessary
- B-SS 9: Social maturity and behaviors appropriate to the situation and environment

# DIRECTIONS PAGE 1:

This lesson will take approximately 45 minutes to complete.

## Materials Needed:

- Printed materials
- Scissors
- Crayons or markers
- Pencils
- Glue sticks

## Recommended Sequence:

1. Review the PowerPoint or digital for Google Slides™ presentation.
2. Review the instructional posters and display the bulletin board if you'd like.
3. Complete the writing activity, design your own superhero cape, a worksheet, or a coloring page of your choice.

## Presentation:

Both a PowerPoint and digital for Google Slides™ presentation are included.

This presentation is a story about a little girl named Fiona the Fairness Hero. It shares 8 different scenarios in which Fiona shows fairness. Each time she makes a fair choice, Fiona's Fairness Power on her badge "glows."

In the end, Fiona explains that anyone can be a Fairness Hero. You don't need a badge or a cape, you simply need a fair heart. The last slide asks students how they can be a Fairness Hero. I recommend asking students to "Turn & Talk" with a neighbor then share out their responses with the class.

## Posters:

8 beautiful posters are included that review 7 different ways to be fair. Feel free to use these in instruction and display them in your space.

# DIRECTIONS PAGE 2:

## Bulletin Board:

Printable letters that say, "Be a Fairness Hero!" are included. Please cut them out. A printable Fiona is included over 4 different pages to enlarge her. Please cut her out then glue or tape her together. 8 different badges are provided that teach 7 ways to be fair. Please cut them out. Star decals are also included to add some extra color and design to the board. Feel free to lay out the bulletin board however you'd like, or follow the sample here:



# DIRECTIONS PAGE 3:

## Writing Activity:

A writing activity is included that lets students share how they can be a Fairness Hero. Students can color and cut out the Fiona topper. Then, they can write how they are a Fairness Hero on the lines. Next, they can glue Fiona to the top of their paper. Here is a sample:



Name: Melanie Von Trapp

## I AM A FAIRNESS HERO

I play by the rules and make sure  
others do, too. I do not cheat.

I speak up and stand up if others  
are being treated unfairly. I take  
turns and share.

# DIRECTIONS PAGE 4:

## Design Your Own Superhero Cape:

One-page and enlarged over 4-page versions of a superhero cape are included. Students can decorate these and cut them out to create their own Fairness Hero Cape. For the 4-page version, please cut out each piece then tape or glue the 4 pieces together to form the cape.

## Worksheets & Coloring Pages:

Assorted worksheets and coloring pages are included. Please choose those that best fit the needs and abilities of your students, and the amount of time that you have.

Questions, comments, or suggestions? Please contact me any time at [laura@musiccitycounselor.com](mailto:laura@musiccitycounselor.com). I'm here to help! 😊

PS I SO appreciate when you please take a moment to leave a review on my resources on TpT. It earns you credits towards future purchases, helps other educators find quality resources, and helps my small business grow.

A decorative border made of alternating pink and black squares, forming a rectangular frame around the page.

**POSTERS:**

A thick, horizontal yellow brushstroke that underlines the word "POSTERS".

# ♥ 7 Ways To Be A ♥ FAIRNESS HERO



SHARE EQUALLY



INCLUDE OTHERS



FOLLOW RULES



TAKE TURNS



DO NOT CHEAT



HEAR BOTH SIDES



STAND UP



# ♥ Fairness Heroes ♥

# SHARE EQUALLY



# ♥ Fairness Heroes ♥ INCLUDE OTHERS




# ♥ Fairness Heroes ♥ FOLLOW RULES



# ♥ Fairness Heroes ♥

# TAKE TURNS



# ♥ Fairness Heroes ♥

## DO NOT CHEAT



♥ Fairness Heroes ♥  
**LISTEN TO BOTH  
PERSPECTIVES**



# ♥ Fairness Heroes ♥ STAND UP FOR OTHERS





**BULLETIN  
BOARD:**

BEA  
FAiR

NES  
SHE

RO!














# FAIRNESS



© Music City Counselor

# SHARE EQUALLY



© Music City Counselor

# FOLLOW RULES



© Music City Counselor

# TAKE TURNS



© Music City Counselor

**DO NOT CHEAT**



© Music City Counselor

# HEAR BOTH SIDES




© Music City Counselor

# INCLUDE OTHERS

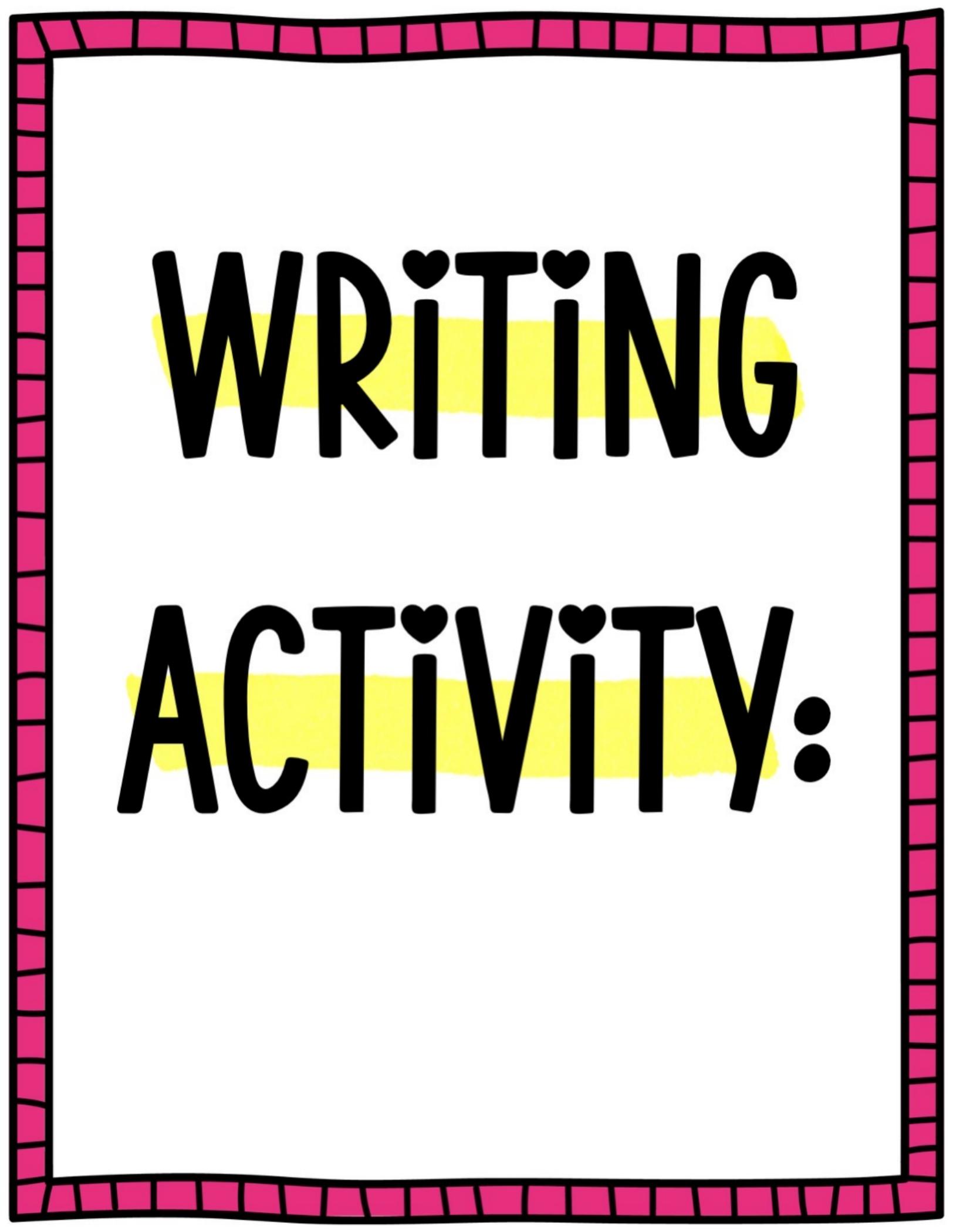


© Music City Counselor

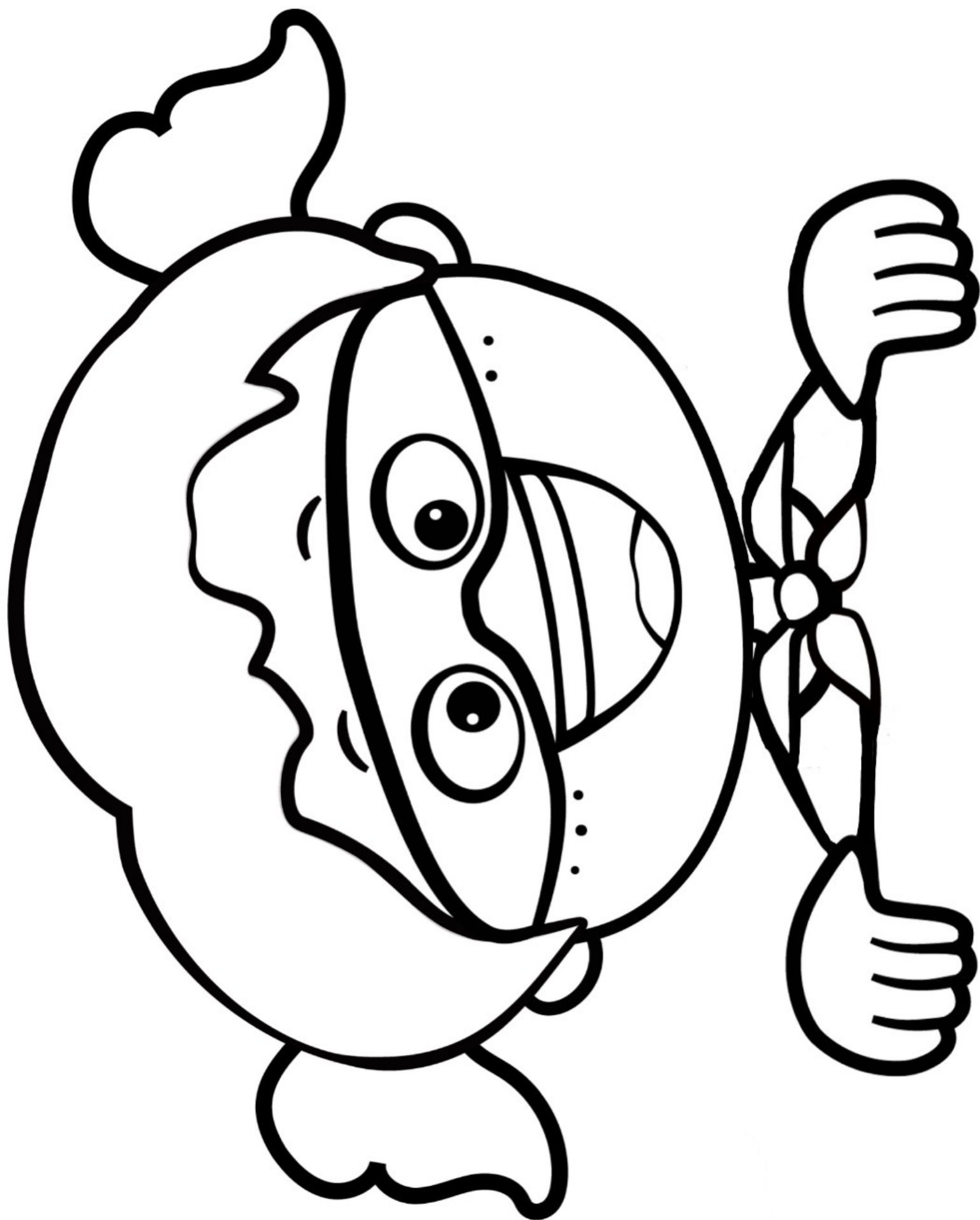
# STAND UP



© Music City Counselor



**WRITING**  
**ACTIVITY:**



Name: \_\_\_\_\_

# I AM A FAIRNESS HERO

---

---


---

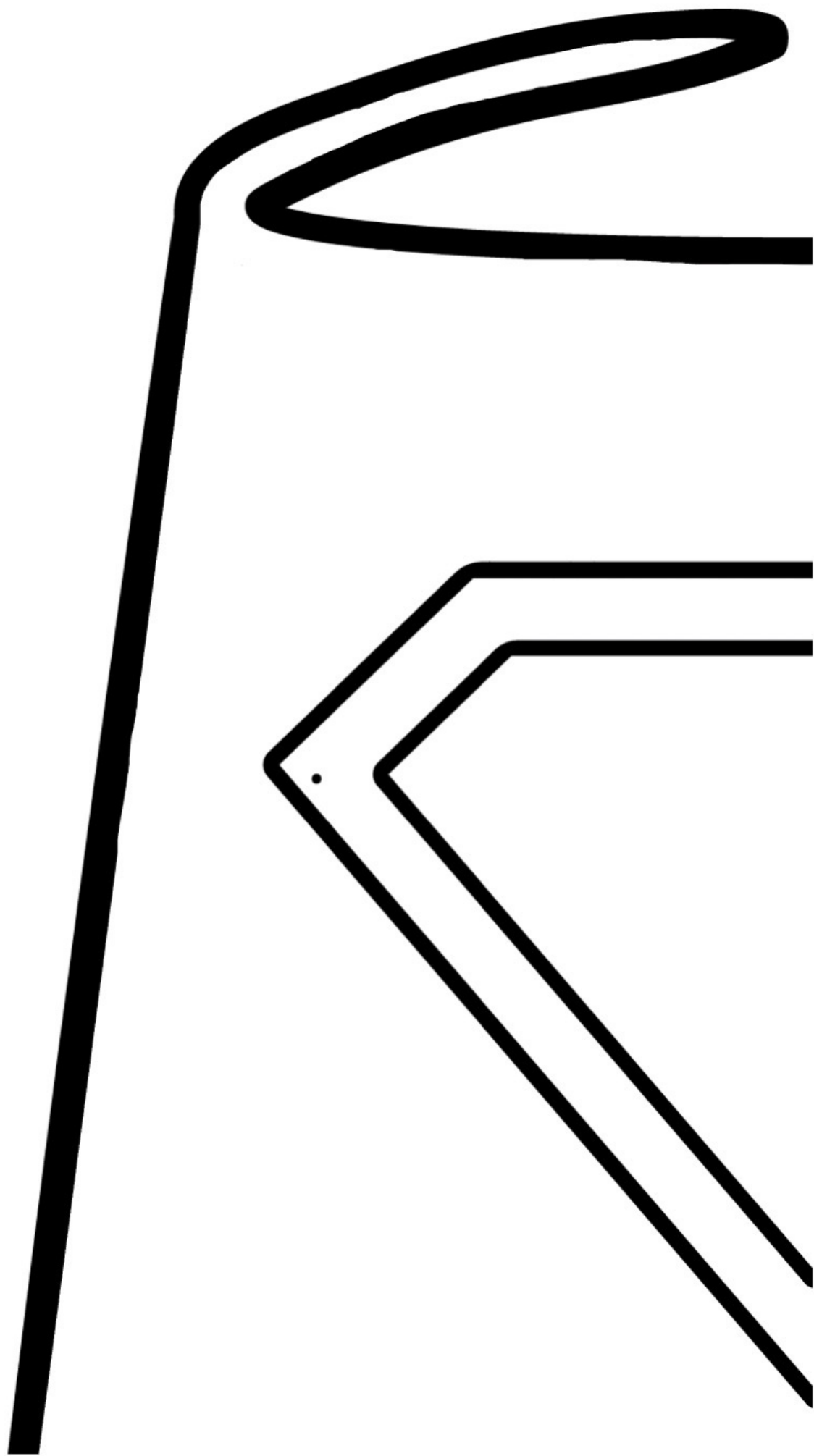
---

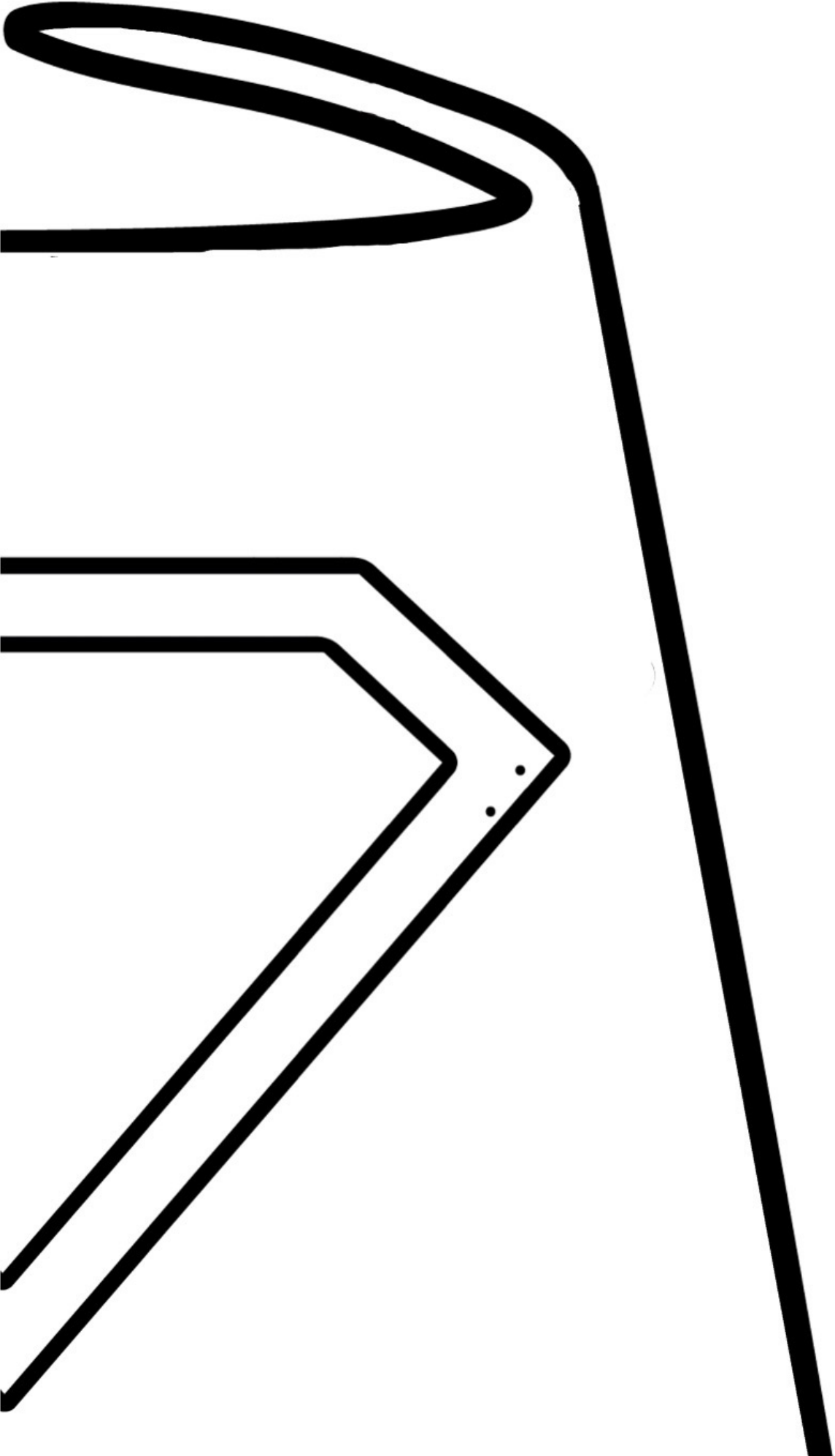
---


# DESIGN YOUR OWN SUPERHERO CAPE:












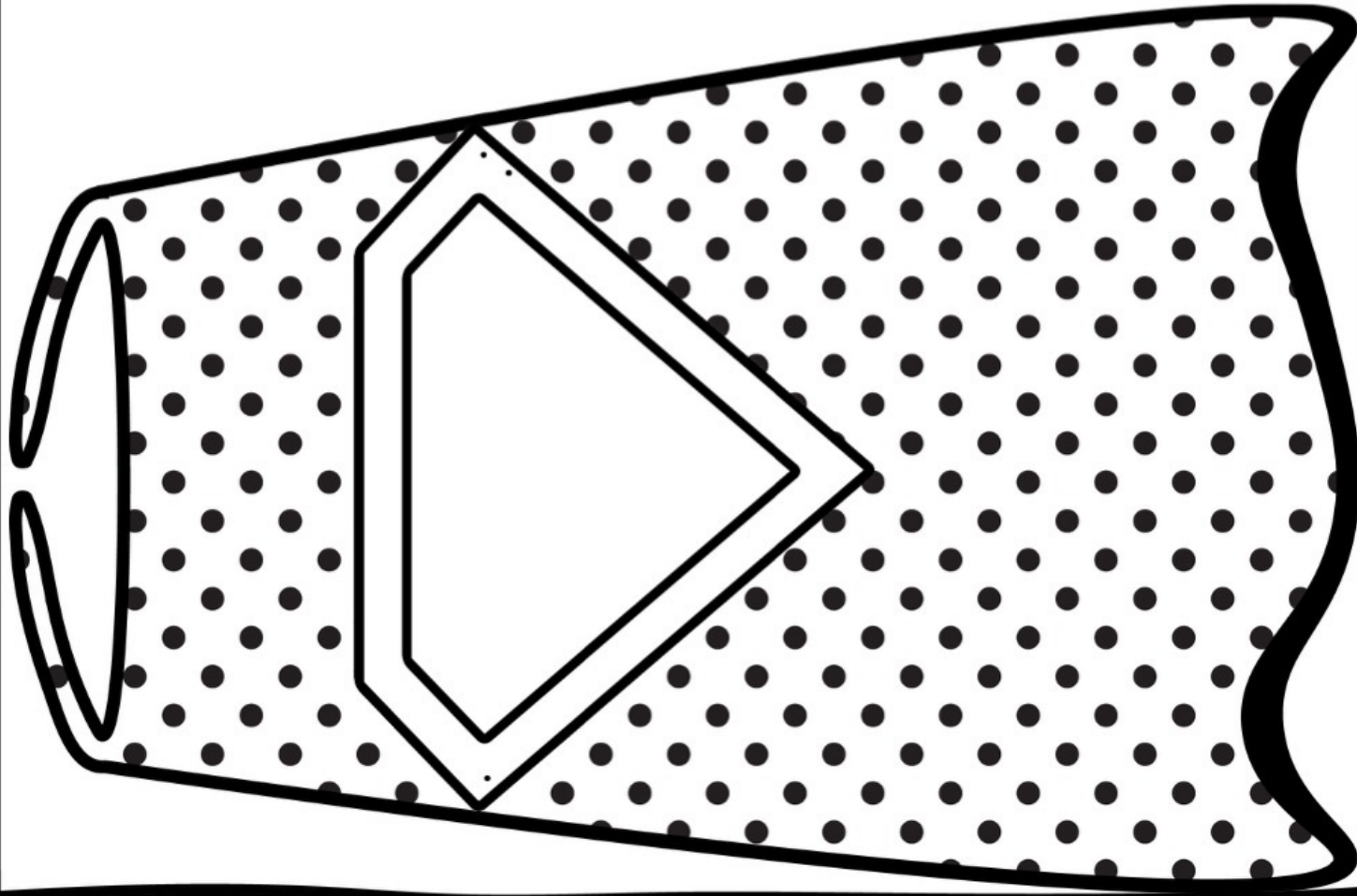


# WORKSHEETS & COLORING PAGES:

Name: \_\_\_\_\_

# FAIRNESS CAPE

Decorate your own Fairness Hero Cape. Then, write how you can be a Fairness Hero.



---

---

---

---

---

---

---

---

Name: \_\_\_\_\_


# FAIRNESS HERO BADGE

Create your own Fairness Hero Badge. Write on the lines how you can be a Fairness Hero.

---

---

---



Name: \_\_\_\_\_


© Music City Counselor

# FAiRNESS HEROES

Write and draw how you can be a  
Fairness Hero.

---

---



Name: \_\_\_\_\_

I can be a  
**FAIRNESS HERO!**



Name: \_\_\_\_\_

I can be a  
**FAIRNESS HERO!**



Name: \_\_\_\_\_

# FAIRNESS HEROES




**SHARE EQUALLY**



**INCLUDE OTHERS**



**FOLLOW RULES**



**TAKE TURNS**



**DO NOT CHEAT**



**HEAR BOTH SIDES**



**STAND UP**



# ○ TERMS OF USE:

- Make copies for the purchaser's classroom AND share copies with other educators within your school building
- Reference (without distribution) this product in blog posts, seminars, professional development workshops, or other such venues provided there is both credit given to myself as the author and a link back to my TpT store included in the post/presentation

• YOU MAY •

- Claim the work as your own, alter the files in any way, or remove/attempt to remove the copyright
- Share this product with educators outside of your school building
- Repackage, sell, or giveaway this product to others
- Offer to share this product anywhere on the internet as a download or copy

• YOU MAY NOT •



Please contact me any time at [laura@musiccitycounselor.com](mailto:laura@musiccitycounselor.com) with questions, suggestions, resource requests, or comments. I'm here to help and would love to hear from you!

♥ *laura oathout*

THIS RESOURCE WAS MADE POSSIBLE THANKS TO:

